

## M300 SERIES SLIDING DOOR

#### **FEATURES**

- ♦ Commercial Framing System
  - 5" main frame
  - 25/8" sill height
  - 0.070 extruded wall thickness of frame
  - 0.062" extruded wall thickness of sash
  - Frames shipped K.D.
- ♦ Thermally Enhanced Design
  - Azon pour and debridge thermal break is ½" wide in all main frame and vent rail extrusions
  - Internal weep system for effective water drainage
  - Steel Roller System
  - Mitered panels with heavy-duty corner keys
- ♦ Integral Nailing Fin
- ♦ Glazing
  - 1" tempered insulated glass
- ♦ Hardware
  - Heavy-duty steel rollers operate in stainless steel roller track, making operation easy and smooth
  - D-Loop Handle hardware (interior & exterior)
- ♦ Screen
  - Extruded aluminum screen frame with BetterVue™ mesh

#### BENEFITS

- ♦ The capacity to match exterior colors for unique project facades
- ♦ The ability to facilitate custom sizes for taller and wider door openings

### **OPTIONS**

- ♦ Available Configurations
  - Fixed-Active
  - Active-Fixed
  - Fixed-Active-Fixed
  - Fixed-Fixed-Active
  - Active-Fixed-Fixed
  - Fixed-Active-Active-Fixed
- ♦ Muntin Choices
  - Internal or simulated divided lites available
- ♦ Screen
  - Extruded aluminum screen frame with aluminum wire mesh
  - Extruded aluminum screen frame with sunscreen mesh
  - Extruded aluminum screen frame with stainless steel 0.009" thickness mesh
- ♦ Glazing
  - Up to 1 3/8" thickness of I.G. available
  - Variety of Energy-Efficient glass packages
  - Impact Glazing
  - Sound attenuation glazing packages for STC/OITC
- ♦ Hardware
  - Premium 2" roller system
  - Flush Handle hardware
- ♦ Panning & Trim Choices
  - Structural Transition mulls
  - Wide variety of panning, receptor and trim available

#### PERFORMANCE

Structural & Thermal (test reports or thermal simulations available upon request)

Model	Sliding Door
	Active-Fixed
Test Sizes	95" x 83"
AAMA/WDMA/CSA 101/I.S.2/A440-08 Rating	CW-PG50-SD
Structural Load P.S.F.	75.19
Air at 50 MPH (cfm/ft²)	< 0.30
Water (No Penetration) P.S.F.	7.52
U-Value (ranges based on multiple Low-E/Argon combinations)	0.35-0.40
SHGC (ranges based on multiple Low-E/Argon combinations)	0.14-0.50

Operating Force: (per ASTM E2068)

M300 Active-Fixed 22 N (5 lbf) - Initiate Motion 22 N (5 lbf) Maintain Motion 9 N (2 lbf) (locks)

M600 Active-Fixed 53 N (12 lbf) - Initiate Motion 58 N (13 lbf) Maintain Motion 18 N (4 lbf) (locks)





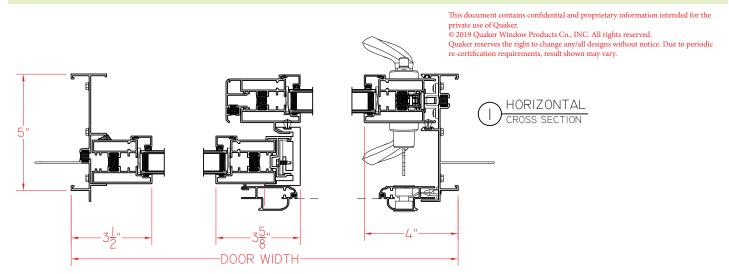


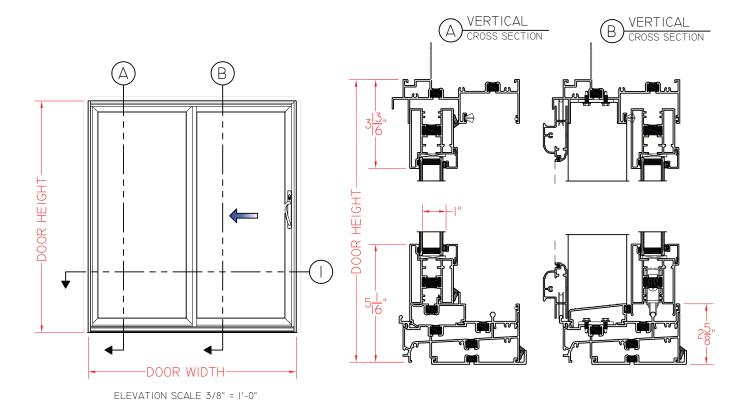




# M300 SERIES SLIDING DOOR WITH FIN (FIXED/ACTIVE)

AS VIEWED FROM EXTERIOR











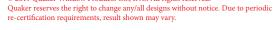


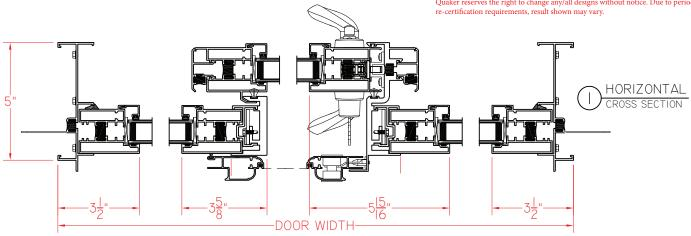


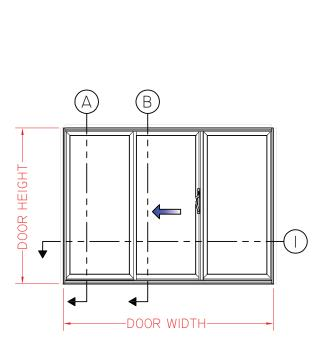
# M300 SERIES SLIDING DOOR WITH FIN (FIXED/ACTIVE/FI

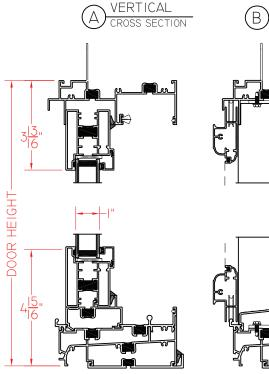
This document contains confidential and proprietary information intended for the

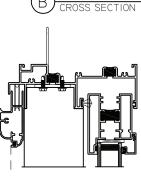
private use of Quaker. © 2019 Quaker Window Products Co., INC. All rights reserved.



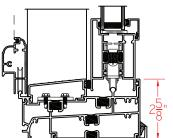








**VERTICAL** 



ELEVATION SCALE 1/4" = 1'-0"







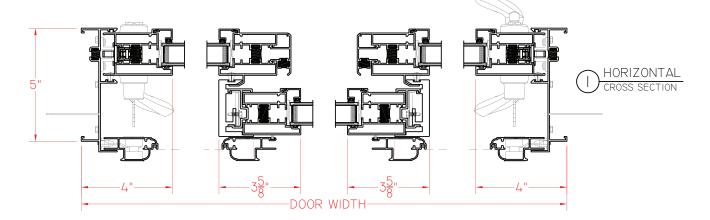


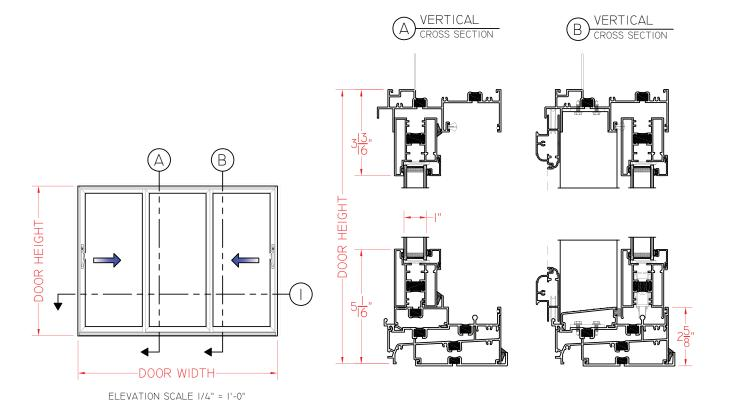
# M300 SERIES SLIDING DOOR WITH FIN (ACTIVE/FIXED/ACTI

This document contains confidential and proprietary information intended for the private use of Quaker.

© 2019 Quaker Window Products Co., INC. All rights reserved.

Quaker reserves the right to change any/all designs without notice. Due to periodic re-certification requirements, result shown may vary.











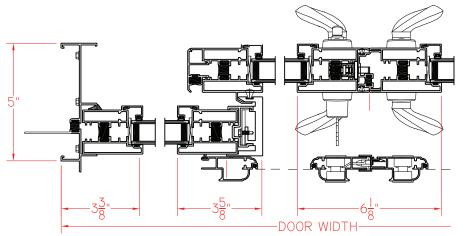


### **M300** 5"Frame Depth **Sliding Door**

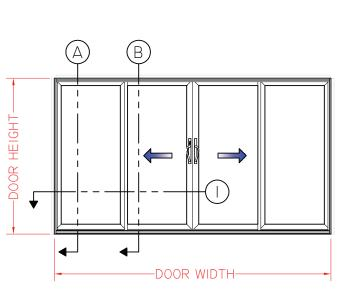
# M300 SERIES SLIDING DOOR (FIXED/ACTIVE AS VIEWED FROM EXTERIOR

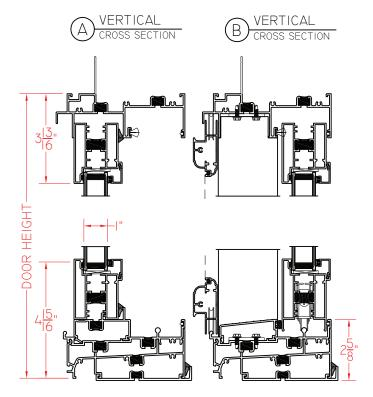
This document contains confidential and proprietary information intended for the

private use of Quaker.
© 2019 Quaker Window Products Co., INC. All rights reserved.
Quaker reserves the right to change any/all designs without notice. Due to periodic re-certification requirements, result shown may vary.









ELEVATION SCALE 1/4" = 1'-0"









## 5" Frame Depth **Sliding Door**

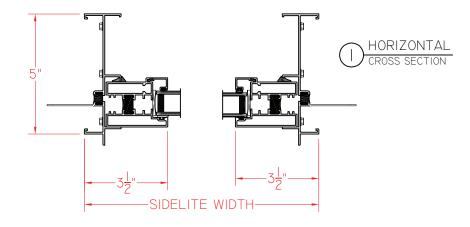
## **M300 SERIES SIDELITE**

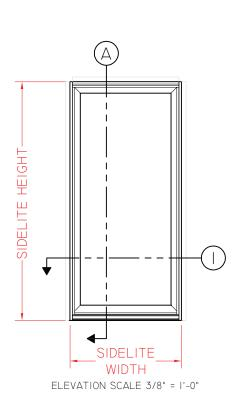
This document contains confidential and proprietary information intended for the

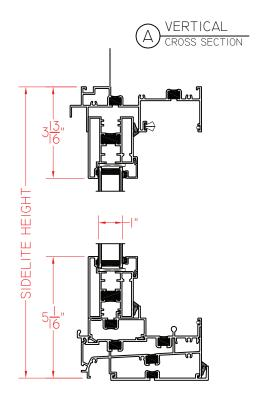
private use of Quaker.

© 2019 Quaker Window Products Co., INC. All rights reserved.

Quaker reserves the right to change any/all designs without notice. Due to periodic re-certification requirements, result shown may vary.















## 5" Frame Depth **Sliding Door**

## M300 SERIES FIXED TRANSOM

This document contains confidential and proprietary information intended for the

private use of Quaker.

© 2019 Quaker Window Products Co., INC. All rights reserved.

Quaker reserves the right to change any/all designs without notice. Due to periodic re-certification requirements, result shown may vary.

